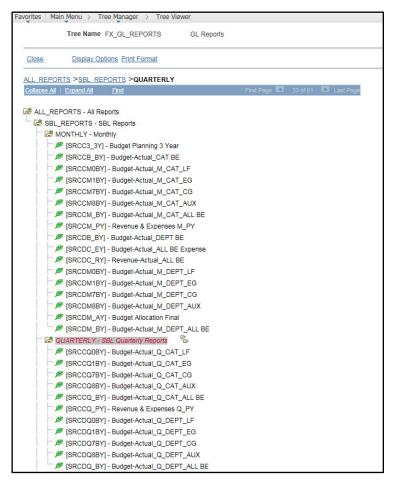




Selecting your Standard Budget Ledger (SBL) Report


This Addy Note explains how to select the SBL report to best suit your needs. The **Standard Budget Ledger** reports are broken down into **Monthly** and **Quarterly** reports.



To view this page, navigate to UCF Financials. Go to Main Menu > Tree Manager > Tree Viewer. Enter FX GL and click Search.

In the **Report ID**, the **SRC** stands for "Source" and will changed based on the **Journal Source** of your report.

• For example: If you are running the Budget Planning 3 Year report for the College of Science, the source will be COS, and read as "COSC3_3Y."






The following table provides the **Description**, the **Budget Entity** that is covered in the report, how the information is **Displayed**, and the **Use** of each report.

• **Budget Entity**: A classification system that serves to identify funding sources. (Local Funds, E&G, C&G, Auxiliary, or all of them combined.) For more information, please see <u>Budget Entities Definitions</u>.

Monthly Standard Budget Ledger Reports


• FOR QUARTERLY REPORTS, SEE PAGE 6

	Monthly SBL Reports					
Note Reference Number	Report ID	Description	Budget Entity	Display	Use	
1	SRCC3_3Y	Budget Planning 3 Year	All budget entities and 3 years of expenses (current and two prior fiscal years)	N/A	Plan spending 1, 2, or 3 years ahead	
2	SRCCB_BY	Budget-Actual_CAT_ BE	All budget entities	Budget categories in rows, budget entities in columns	Monitor, track, and compare planned expense (budget) to actual expenses	
3	SRCCM0BY	Budget- Actual_M_CAT_LF	Local funds (expenses and revenue)	Budget categories in rows, fiscal months in columns	Monitor, track, and compare cumulative planned expense (budget) to actual expenses for the local fund budget entity	






	Monthly SBL Reports						
Note Reference Number	Report ID	Description	Budget Entity	Display	Use		
4	SRCCM1BY	Budget- Actual_M_CAT_EG	E&G funds (expenses and revenue)	Budget categories in rows, fiscal months in columns	Monitor, track, and compare cumulative planned expense (budget) to actual expenses for the E&G budget entity		
5	SRCCM7BY	Budget- Actual_M_CAT_CG	C&G funds (expenses and revenue)	Budget categories in rows, fiscal months in columns	Monitor, track, and compare cumulative planned expense (budget) to actual expenses for the C&G budget entity		
6	SRCCM8BY	Budget- Actual_M_CAT_AUX	Auxiliary funds (expenses and revenue)	Budget categories in rows, fiscal months in columns	Monitor, track, and compare cumulative planned expense (budget) to actual expenses for the auxiliary budget entity		
7	SRCCM_BY	Budget- Actual_M_CAT_ALL BE	All budget entities (expenses and revenue)	Budget categories in rows, fiscal months in columns	Monitor, track, and compare cumulative planned expense (budget) to actual expenses for all budget entities		






Monthly SBL Reports						
Note Reference Number	Report ID Description Budget Entity Display		Use			
8	SRCCM_PY	Revenue & Expenses M_PY	All budget entities	Prior year expenses and revenue with categories in rows and fiscal months in columns	Review prior year expenses and revenue as part of planning for future year(s)	
9	SRCDB_BY	Budget- Actual_M_DEPT_AL L BE	All budget entities	In columns	Monitor, track, and compare planned expense (budget) to actual expenses	
10	SRCDC_EY	Budget-Actual_ALL BE Expense	All budget entities	Departments in rows, and budget categories in columns	Monitor, track, and compare cumulative planned expenses (budget) to actual expenses	
11	SRCDC_RY	Revenue-Actual_ALL BE	All budget entities	Departments in rows, and budget categories in columns	Monitor, track, and compare revenue	
12	SRCDM0BY	Budget- Actual_M_DEPT_LF	Local funds (expenses and revenue)	Departments in rows, and months in columns	Monitor, track, and compare cumulative planned expense (budget) to actual expenses for the local funds budget entity	





Monthly SBL Reports					
Note Reference Number	Report ID	Description	Budget Entity	Display	Use
13	SRCDM1BY	Budget- Actual_M_DEPT_EG	E&G funds (expenses and revenue)	Departments in rows, and months in columns	Monitor, track, and compare cumulative planned expense (budget) to actual expenses for the E&G funds budget entity
14	SRCDM7BY	Budget- Actual_M_DEPT_CG	C&G funds (expenses and revenue)	Departments in rows, and months in columns	Monitor, track, and compare cumulative planned expense (budget) to actual expenses for the C&G funds budget entity
15	SRCDM8BY	Budget- Actual_M_DEPT_AU X	Auxiliary funds (expenses and revenue)	Departments in rows, and months in columns	Monitor, track, and compare cumulative planned expense (budget) to actual expenses for the auxiliary funds budget entity
16	SRCDM_AY	Budget Allocation Final	All budget entities	Departments and budget categories in rows and budget allocation options and buttons in columns	Run this report to generate the SBL Allocation Tool to assist in creating budget allocations by category.






Monthly SBL Reports						
Note Reference Number	Report ID	Description	Budget Entity	Display	Use	
17	SRCDM_BY	Budget- Actual_M_DEPT_AL L BE	All budget entities	Departments in rows, and months in columns	Monitor, track, and compare cumulative planned expense (budget) to actual expenses for all budget entities	


Quarterly Standard Budget Ledger Reports

	Quarterly SBL Reports						
Note Reference Number	Report ID	Description	Budget Entity	Display	Use		
18	SRCCQ0BY	Budget- Actual_Q_CAT_LF	Local funds (expenses and revenue)	Budget categories in rows, fiscal quarters in columns	Monitor, track, and compare cumulative planned expense (budget) to actual expenses for the local funds budget entity		
19	SRCCQ1BY	Budget- Actual_Q_CAT_EG	E&G funds (expenses and revenue)	Budget categories in rows, fiscal quarters in columns	Monitor, track, and compare cumulative planned expense (budget) to actual expenses for the E&G funds budget entity		





	Quarterly SBL Reports						
Note Reference Number	Report ID	Description	Budget Entity	Display	Use		
20	SRCCQ7BY	Budget- Actual_Q_CAT_CG	C&G funds (expenses and revenue)	Budget categories in rows, fiscal quarters in columns	Monitor, track, and compare cumulative planned expense (budget) to actual expenses for the C&G funds budget entity		
21	SRCCQ8BY	Budget- Actual_Q_CAT_AUX	Auxiliary funds (expenses and revenue)	Budget categories in rows, fiscal quarters in columns	Monitor, track, and compare cumulative planned expense (budget) to actual expenses for the auxiliary funds budget entity		
22	SRCCQ_BY	Budget- Actual_Q_CAT_ALL BE	All budget entities (expenses and revenue)	Budget categories in rows, fiscal quarters in columns	Monitor, track, and compare cumulative planned expense (budget) to actual expenses for all budget entity		
23	SRCCQ_PY	Revenue & Expenses Q_PY	All budget entities	Prior year expenses and revenue with categories in rows and budget entities in columns	Review prior year expenses and revenue as part of planning for future year(s)		
24	SRCDQ0BY	Budget- Actual_Q_DEPT_LF	Local funds (expenses and revenue)	Departments in rows, and quarters in columns	Monitor, track, and compare cumulative planned expense (budget) to actual expenses for the local funds budget entity		





	Quarterly SBL Reports						
Note Reference Number	Report ID	Description	Budget Entity	Display	Use		
25	SRCDQ1BY	Budget- Actual_Q_DEPT_EG	E&G funds (expenses and revenue)	Departments in rows, and quarters in columns	Monitor, track, and compare cumulative planned expense (budget) to actual expenses for the E&G funds budget entity		
26	SRCDQ7BY	Budget- Actual_Q_DEPT_CG	C&G funds (expenses and revenue)	Departments in rows, and quarters in columns	Monitor, track, and compare cumulative planned expense (budget) to actual expenses for the C&G funds budget entity		
27	SRCDQ8BY	Budget- Actual_Q_DEPT_AUX	Auxiliary funds (expenses and revenue)	Departments in rows, and quarters in columns	Monitor, track, and compare cumulative planned expense (budget) to actual expenses for the auxiliary funds budget entity		
28	SRCDQ_BY	Budget- Actual_Q_DEPT_ALL BE	All budget entities (expenses and revenue)	Departments in rows, and quarters in columns	Monitor, track, and compare cumulative planned expense (budget) to actual expenses for all budget entities		